# **ZANEEN**®

# **FOLIO SURFACE**

### D62011-

base number

Finish Options

1.To build a product code in our configurator select the specify button on the base model # product page

2. To build a manual product code on this datasheet choose from the options listed below in blue font and add the suffix to the base model #

### GENERAL

| Series: Folio              |
|----------------------------|
| Brand: Linea Zero          |
| Division: Design           |
| Mounting Type: Surface     |
| Mounting Location: Ceiling |
| Subcategory: Ambient       |
|                            |

### PHYSICAL

| Shape: Cylinder                               |
|---|
| Diameter (mm): 600                            |
| Diameter (in): 23 <sup>5</sup> / <sub>8</sub> |
| Height (mm): 320                              |
| Height (in): 12 <sup>5</sup> / <sub>8</sub>   |
| Light Distribution: Downlight                 |
|   |

Diffuser: Polilux™ Shade - See Finish Options

Fixture Finish: WHI / PNK / ORG / VIO / SIL / NGD / COP / PKM

Fixture Material: Polilux™/ Metal holder

### **ELECTRICAL**

| LELCTRICAL                       |  |
|----------------------------------|--|
| Number of Lamps: 5               |  |
| Lamp Type: LED Retrofit          |  |
| Bulb Included: Bulb Not Included |  |
| Max. Wattage Per Lamp (W): 6     |  |
| Lamp Base: E26                   |  |
| Input Voltage (V): 120           |  |
| Upon Request: 277Vac / GU24      |  |
|                                  |  |


### LED

# OPTICAL

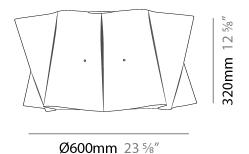
# RATINGS AND CERTIFICATIONS

Certified By: Certified for North American Standards

IP rating: IP20









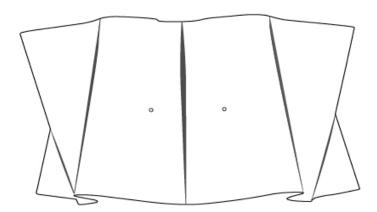


# **FOLIO SURFACE**

D62011-

| PROJECT   |   |
|-----------|---|
| ТУРЕ      | - |
| SPECIFIER | - |
| QUANTITY  | - |
| DATE      | - |







# **ZANEEN**®

# **FOLIO SURFACE**

## D62012-

base number

1.To build a product code in our configurator select the specify button on the base model # product page

2. To build a manual product code on this datasheet choose from the options listed below in blue font and add the suffix to the base model #

### GENERAL

| Series: Folio              |  |
|----------------------------|--|
| Brand: Linea Zero          |  |
| Division: Design           |  |
| Mounting Type: Surface     |  |
| Mounting Location: Ceiling |  |
| Subcategory: Ambient       |  |

| Subcategory: Ambient  |
|---|
| PHYSICAL  |
| Shape: Cylinder   |
| Diameter (mm): 600  |
| Diameter (in): 23 <sup>5</sup> / <sub>8</sub>                 |
| Height (mm): 320  |
| Height (in): 12 <sup>5</sup> / <sub>8</sub>                   |
| Light Distribution: Downlight                                 |
| Diffuser: Polilux™ Shade - See Finish Options                 |
| Fixture Finish: WHI / PNK / ORG / VIO / SIL / NGD / COP / PKM |
| Fixture Material: Polilux™/ Metal holder                      |
|   |

#### FI FCTRICAL

| ELECTRICAL                       |  |
|----------------------------------|--|
| Number of Lamps: 3               |  |
| Lamp Type: LED Retrofit          |  |
| Bulb Included: Bulb Not Included |  |
| Max. Wattage Per Lamp (W): 7     |  |
| Lamp Base: E26                   |  |
| Input Voltage (V): 120           |  |
| Upon Request: 277Vac / GU24      |  |

### LED

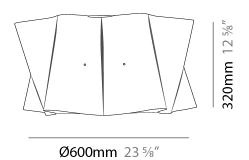
### OPTICAL

# RATINGS AND CERTIFICATIONS

Certified By: Certified for North American Standards
IP rating: IP20









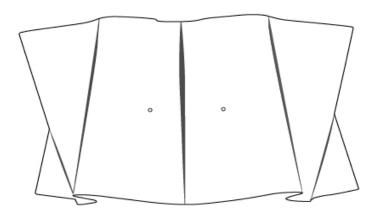


# **FOLIO SURFACE**

D62012-

| PROJECT   |  |
|-----------|--|
| ТҮРЕ      |  |
| SPECIFIER |  |
| QUANTITY  |  |
| DATE      |  |







# **ZANEEN**®

# **FOLIO SURFACE**

## D62013-

base number

Options

1.To build a product code in our configurator select the specify button on the base model # product page

2. To build a manual product code on this datasheet choose from the options listed below in blue font and add the suffix to the base model #

## GENERAL

| Series: Folio              |  |
|----------------------------|--|
| Brand: Linea Zero          |  |
| Division: Design           |  |
| Mounting Type: Surface     |  |
| Mounting Location: Ceiling |  |
| Subcategory: Ambient       |  |

## PHYSICAL

|  | Shape: Cylinder               |
|--|-------------------------------|
|  | Diameter (mm): 600            |
|  | Diameter (in): 23 ½           |
|  | Height (mm): 320              |
|  | Height (in): 12 ½             |
|  | Light Distribution: Downlight |

Diffuser: Polilux™ Shade - See Finish Options

Fixture Finish: WHI / PNK / ORG / VIO / SIL / NGD / COP / PKM

Eletera Matarial Dalle TM/Matalla Ida

Fixture Material: Polilux™/ Metal holder

#### **ELECTRICAL**

| 2220111012                       |   |
|----------------------------------|---|
| Number of Lamps: 1               |   |
| Lamp Type: LED Retrofit          |   |
| Bulb Included: Bulb Not Included |   |
| Max. Wattage Per Lamp (W): 7     |   |
| Lamp Base: E26                   |   |
| Input Voltage (V): 120           |   |
| Upon Request: 277Vac / GU24      | _ |
|                                  |   |

### LED

### OPTICAL

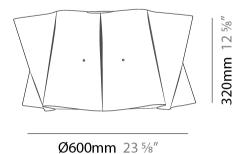
### **RATINGS AND CERTIFICATIONS**

Certified By: Certified for North American Standards

IP rating: IP20









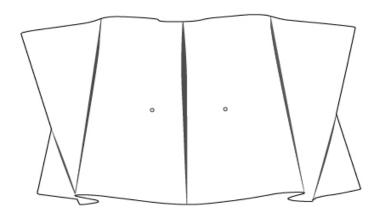


# **FOLIO SURFACE**

D62013-

| PROJECT   |  |
|-----------|--|
| ТҮРЕ      |  |
| SPECIFIER |  |
| QUANTITY  |  |
| DATE      |  |







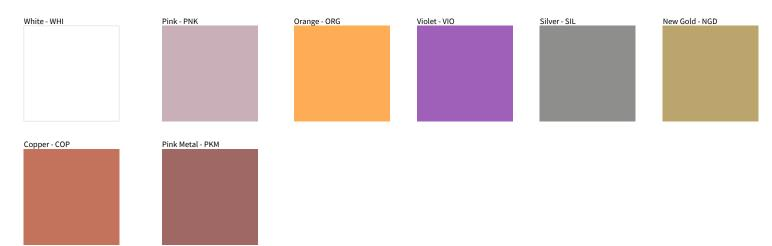


# **FOLIO**

COLOR FINISH CHART

|  | PROJECT   |
|--|-----------|
|  | TYPE      |
|  | SPECIFIER |
|  | QUANTITY  |
|  | DATE      |

### **Fixture Finish**



**Digital:** Not all screens are calibrated the same, and therefore, colors will appear differently between screens. **Physical:** When texture is involved, there will be variations in color, character and tone within a product series and between product families.





# **FOLIO**

| PROJECT   |  |  |
|-----------|--|--|
| TYPE      |  |  |
| SPECIFIER |  |  |
| QUANTITY  |  |  |
| DATE      |  |  |

# **LEGEND**

| $\downarrow$  | floor-mounted  | ¥        | pivotable  | *               | special LED (upon request) RGB, RGBW, tunable,<br>gold+, meat+, art+, fashion+                 |
|---------------|--|----------|--|-----------------|--|
| ラ             | wall and ceiling: recessed and surface mounted               | S        | rotating   | 0               | warm dim / natural dimming LED   |
| 1             | ceiling-mounted and wall-mounted                             | Œ        | illuminate tilted  | 0               | rechargeable battery powered   |
| $\rightarrow$ | wall-mounted   | I        | color of suspension cable                                    | ill<br>neo      | fixture with natural vivid LED (upon request)  |
| Y             | omni-directional light distribution                          | 1        | length of suspension cable                                   | CRI             | color rendering index  |
| Ä             | direct light distribution                                    |          | reflector degree selection                                   | (K)             | color temperature  |
| X             | direct/indirect light distribution                           | s s      | super spot   | (M)             | lumen (luminous flux)  |
| Y             | indirect light distribution                                  | *        | lens   | ₩               | efficacy (lumens per watt)   |
|               | asymmetric light distribution                                | 8        | lens pack  | UGR             | Unified Glare Rating (UGR) range from 5-40   |
| A             | aura light distribution                                      | 0        | shine ring   | *               | marine grade (AISI 316 stainless steel)  |
| R             | round wall or ceiling cut-out                                | 0        | integrated shine ring with diffuser                          | 30              | walk on  |
| Z)            | square wall or ceiling cut-out                               |          | free individual colors 01-29                                 | <b>②</b>        | drive on   |
| 4             | the supplied jig specifies the cutout dimensions             | ē        | individual colors: 00 (free of charge), 01-25 (extra charge) | DSC             | Dark Sky Compliance  |
| <b>G</b> +.→  | minimum distance (meters) lamp - object                      | <b>♦</b> | luminaire part to be colored (F1)                            | Ġ               | Americans with Disabilities Act (less than 4" off the wall located between 27"-84" from floor) |
| $\hat{\pm}$   | recessed depth   |          | luminaire part to be colored (F2)                            |                 | lamp protected against explosion   |
| <b></b>       | ceiling thickness in mm                                      |          | luminaire part to be colored (F3)                            |                 | blown glass using traditional methods by master glass blower                                   |
| 1             | ceiling thickness selection                                  |          | luminaire part to be colored (F4)                            | <b>(</b> )      | acoustic material  |
|               | dimmable DP (phase), DV (0-10V), DD (dali), DS (step-dim)    | •        | luminaire part to be colored (F5)                            |                 | protection class I, protection insulation  |
|               | included or excluded LED driver/transformer/<br>control gear | •        | color of 3-circuit adaptor                                   |                 | protection class II, protection insulation   |
| 8             | separately switchable  | $\odot$  | indirect diffuser  | . <b>(1)</b>    | ETL Certified to UL and CSA Standards  |
| <b>9</b>      | sensor   | O        | direct diffuser  | շ <b>(Մ</b> ) տ | UL Certified to UL and CSA Standards   |
|               | remote control   | 1        | ball-proof (upon request)                                    | <b>(1)</b>      | CSA Certified to UL and CSA Standards  |
| J             | available upon request                                       | 0        | accessory  | <b>Z</b> )      | Certified for North American Standards   |

## **IP RATING**

| IP20 | protected against ingress of solid bodies greater than 12.5mm (finger)  |
|------|---|
| IP33 | protected against ingress of solid bodies greater than 2.5mm protected against sprays of water up to 60 degrees from the vertical (rain)      |
| IP40 | protected against ingress of solid bodies greater than 1mm (wire) no protection against the ingress of moisture                               |
| IP43 | protected against ingress of solid bodies greater than 1mm (wire) protected against sprays of water up to 60 degrees from the vertical (rain) |
| IP44 | protected against ingress of solid bodies greater than 1mm (wire) protected against water splashed from all directions                        |
| IP54 | protected against limited ingress of dust (wet rooms/covered outdoor areas) protected against water splashed from all directions              |
| IP65 | protected against ingress of dust protected against jets of water   |
| IP66 | protected against ingress of dust<br>protected against powerful jets of water or heavy seas   |
| IP67 | protected against ingress of dust protected against immersion of water between 15cm - 1m for 30 minutes                                       |
| IP68 | protected against ingress of dust protected against immersion of water under pressure for long periods  |

## **IK RATING**

above the surface)

| 100000 | 288 (400 C) - 26 5 (100 C) - 26 5 ( |
|--------|---|
| IK02   | protected against 0.2 joules impact (equivalent to 0.25kg mass dropped from 80mm above the surface)   |
| ІКОЗ   | protected against 0.35 joules impact (equivalent to 0.25kg mass dropped from 140mm above the surface)   |
| IK04   | protected against 0.5 joules impact (equivalent to 0.25kg mass dropped from 200mm above the surface)  |
| IK05   | protected against 0.7 joules impact (equivalent to 0.25kg mass dropped from 280mm above the surface)  |
| IK06   | protected against 1 joules impact (equivalent to 0.25kg mass dropped from 400mm above the surface)  |
| IK07   | protected against 2 joules impact (equivalent to 0.5kg mass dropped from 400mm above the surface) $$  |
| IK08   | protected against 5 joules impact (equivalent to 1.7kg mass dropped from 300mm above the surface)   |
| IK09   | protected against 10 joules impact (equivalent to 5.0kg mass dropped from 200mm above the surface)  |

protected against 20 joules impact (equivalent to 5.0kg mass dropped from 400mm above the surface)

protected against 0.14 joules impact (equivalent to 0.25kg mass dropped from 56mm